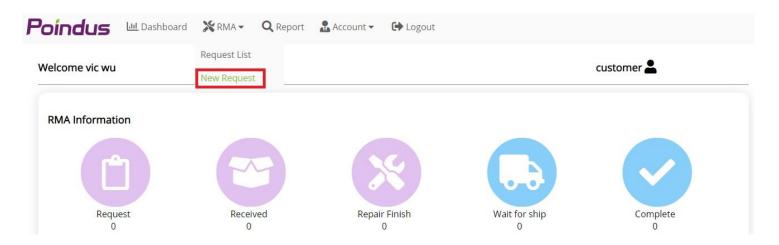
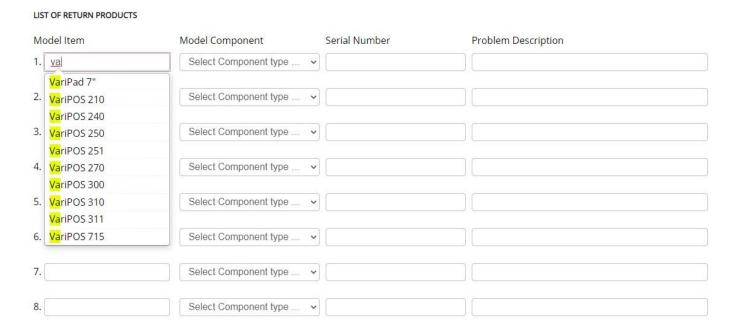


How to request RMA-with warranty

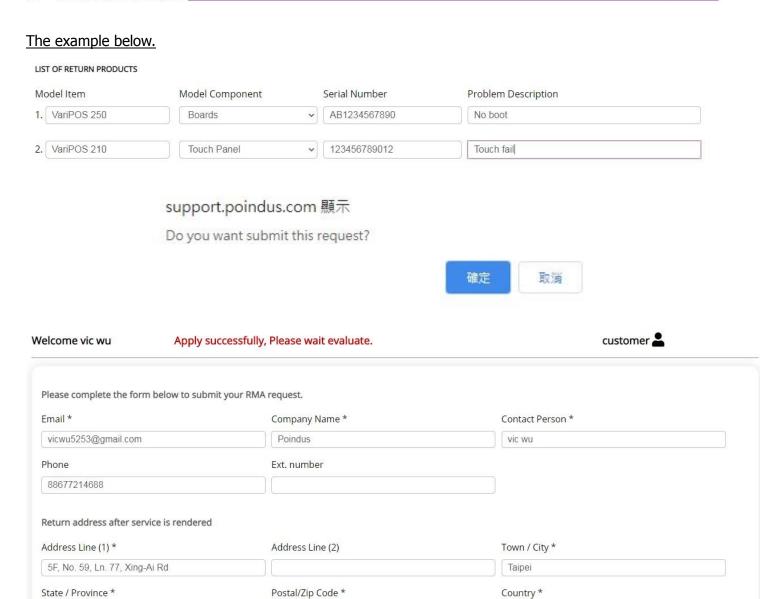
1. Click "New Request" to submit a new case



- 2. Please fill out the model name, S/N of Model and which component you will return to Poindus.
- [Note] One request only accepts 10 items
- [Note] Please try to describe the problem in more details








3. RMA system will send you the RMA# via e-mail and your request will be approved by Poindus engineer

Taiwan

11494



A confirmation letter will be emailed to you upon internal evaluation completed.

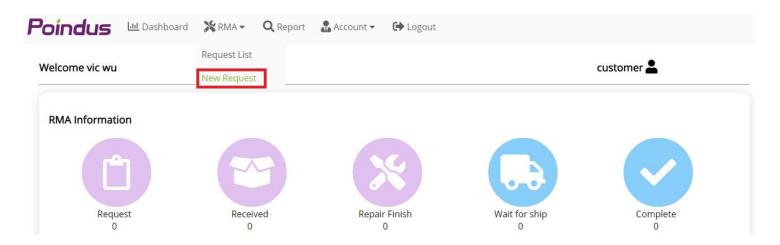
You can go to www.poindus.com for more Poindus product information and assistance while you are awaiting the final confirmation. Thank you.

Neihu




How to request RMA-Out of warranty

1. Click "New Request" to submit a new case



- 2. Please fill out the model name, S/N of Model and which component you will return to Poindus.
- [Note] One request only accept 10 items.
- [Note] Please try to describe the problem in more details





The example below

LIST OF RETURN PRODUCTS



support.poindus.com 顯示

Do you want submit this request?



Contact Person *

vic wu

Welcome vic wu Apply successfully, Please wait evaluate.

Please complete the form below to submit your RMA request.

Company Name *

Poindus

Phone Ext. number 88677214688

Return address after service is rendered

Email *

vicwu5253@gmail.com

Address Line (1) * Address Line (2) Town / City *

5F, No. 59, Ln. 77, Xing-Ai Rd Taipei

State / Province * Postal/Zip Code * Country *

Neihu 11494 Taiwan



- 3. RMA system will send you an email if your request list has the item which is out of warranty
- 4. Please log in the system to confirm if you will return the item which is out of warranty

This is an auto-generated message. Please DO NOT reply.

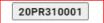


Out of warranty confirmation

Hello vic wu

Some of RMA return goods are out of warranty.

Please log on the system to double confirm that will be returned or not.



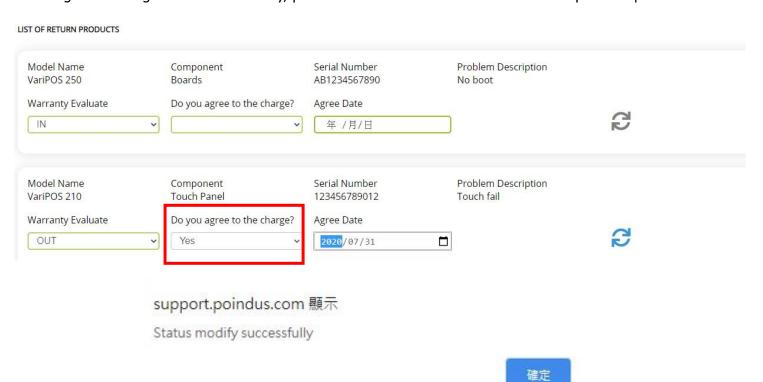
The out of warranty will charge you the necessary material fee, labor fee and transportation fee.

Any problem about the warranty period please contact service@poindus.com and provide the invoice.

The example below is the request out of warranty which is waiting for confirmation status



5. If I agree to charge for out of warranty, please select "YES" and click "Confirm" to update request list.



© Copyright Poindus Systems 2012



6. RMA system will send you the other email to remind you the item which is out of warranty.

This is an auto-generated message. Please DO NOT reply.



Warranty confirmation

Hello vic wu

Thanks your confirmation.

The shipping address is at the top of the RMA request list please double check before you ship it out.

Please also write down the RMA# on the carton to speed up the RMA process.

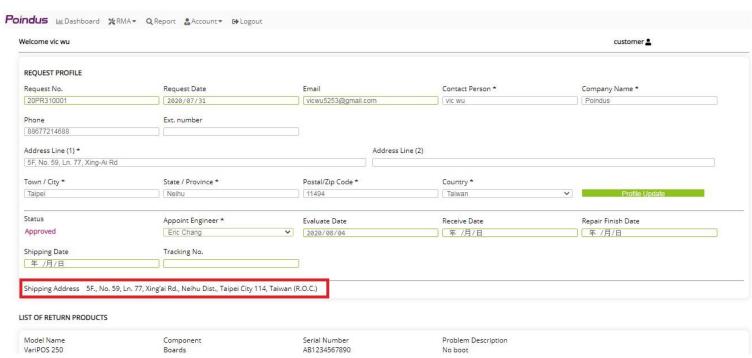
Once we received the shipment we will update the status on your request.

The quotation for out of warranty item will provide to you once we finish the investigation.

Please sign back the quotation to let us complete the RMA repair as soon as possible.

Thanks for your cooperation.

[Note] Before you send back the RMA items, please double-check the shipping address at top of RMA request list



© Copyright Poindus Systems 2012